

Animal Cards and

Skeleton Cards

Match the Skeletal System


A to Z Kids Stuff


Center: Print and cut cards apart. Place in an envelope. Students match the animal skeleton card to the animal card.


Activity: Print out a set of cards for each child, place in an envelope. Students glue the matching pictures (skeleton & animal) next to each other on construction paper. Hang up as a classroom display.

Book: Print out a set of cards and animal names for each child, place in an envelope. Students glue matching pictures (skeleton & animal) with the animal's name on white paper. Student designs a cover for the book. Staple together.

©A to Z Kids Stuff http://www.atozkidsstuff.com







A to Z Kids Stuff http://www.atozkidsstuff.com

Bat	Frog
Turtle	Elephant
Monkey	Horse
Cow	Swan
Giraffe	Animal and Skeleton Match